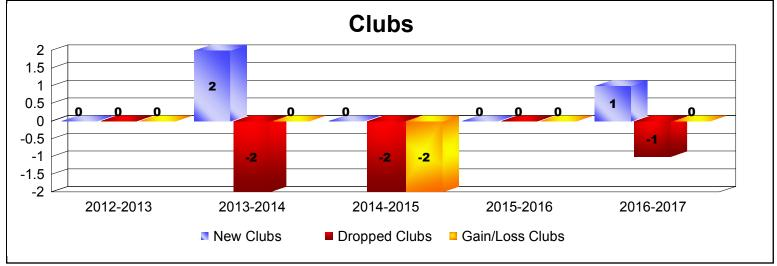
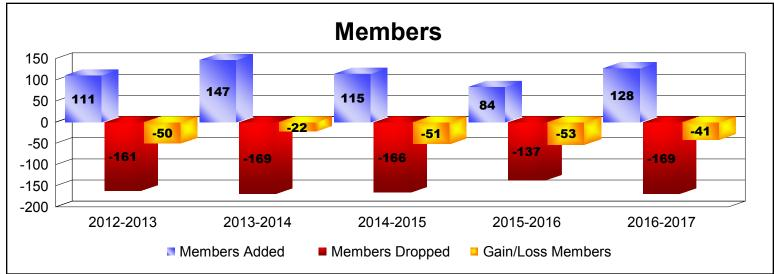
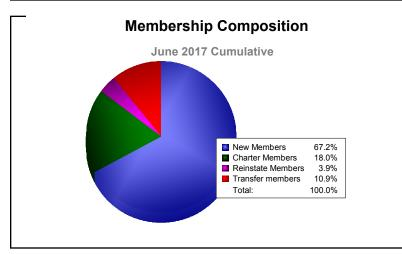
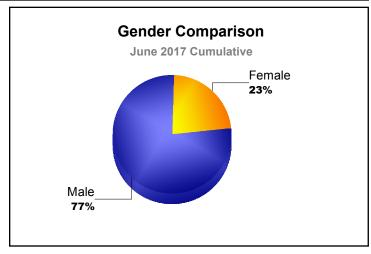
District 9 MC As of June 2017 Cumulative

Year	New Clubs	Dropped Clubs	Gain/ Loss Clubs	New Members	Charter Members	Reinstate Members	Transfer Members	Total Member Added	Total Members Dropped	Gain/ Loss Members
2012-2013	0	0	0	98	0	6	7	111	-161	-50
2013-2014	2	-2	0	82	53	10	2	147	-169	-22
2014-2015	0	-2	-2	107	2	2	4	115	-166	-51
2015-2016	0	0	0	74	0	3	7	84	-137	-53
2016-2017	1	-1	0	86	23	5	14	128	-169	-41
Average	1	-1	0	89	16	5	7	117	-160	-43









MBR0065 Page 1 of 1 7/21/2017 12:50:57PM